

Wallace State Community College

Student Resource Center

Fall Hours and Location

HOURS OF OPERATION

Monday – Tuesday: 8:00 AM – 6:00 PM

Wednesday – Thursday: 8:00 AM – 5:00 PM

Friday: 8:00 AM – 2:00 PM



LOCATION & CONTACT INFORMATION

- ➤ We are located on the 8th floor of the James C. Bailey Center
- Front Desk Number: 256-352-7821



Who Are We?

- Free tutoring service
 that is open to ALL
 Wallace State students
- Provide tutoring in English, History, Math, Psychology, Science, and Speech
- Staff: peer tutors, mentor tutors, full-time tutor coordinators, and the director


























What Students Can Expect

 No appointment necessary – come by anytime we are open

 Once you arrive, you will be greeted by our front desk personnel who will sign you in and assign you a tutor

No time limits



Services Provided

Explain Assignments

Assist with Homework

Teach Study Skills

Review Assignments

Clarify Unfamiliar Concepts

Help Understand Instructor Feedback Help Revise Papers and Projects Review for exams, midterms, and finals

Other Services

- Computer Courtyard
- Students can use computers to do online work, type assignments, or get help in computerbased classes



Tutorial Lab - Oneonta Campus

Room #112 in the downtown building
Tuesday & Thursday: 8:00 – 2:30



Online Tutoring

We offer both asynchronous (drop off a paper for review) and synchronous (live tutoring/chatting) tutoring.



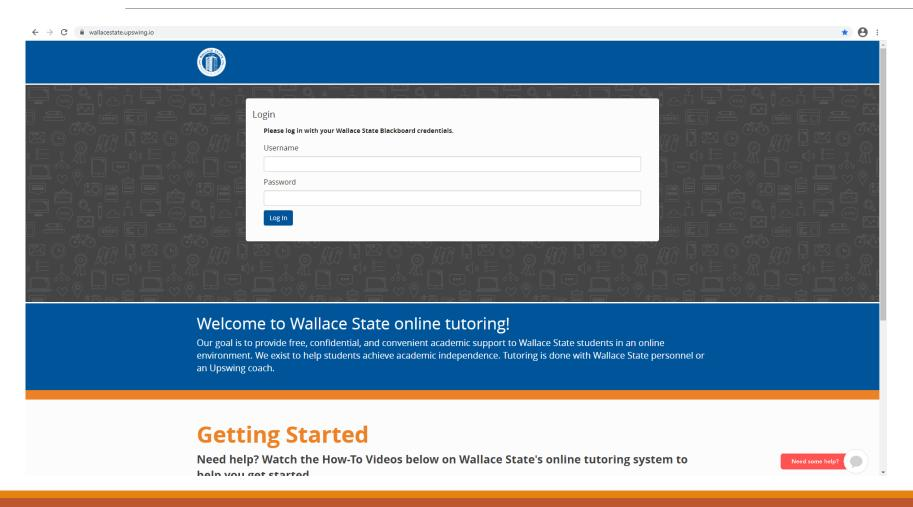


Click these links to log on/get help https://wallacestate.upswing.io/

Getting Started with Upswing

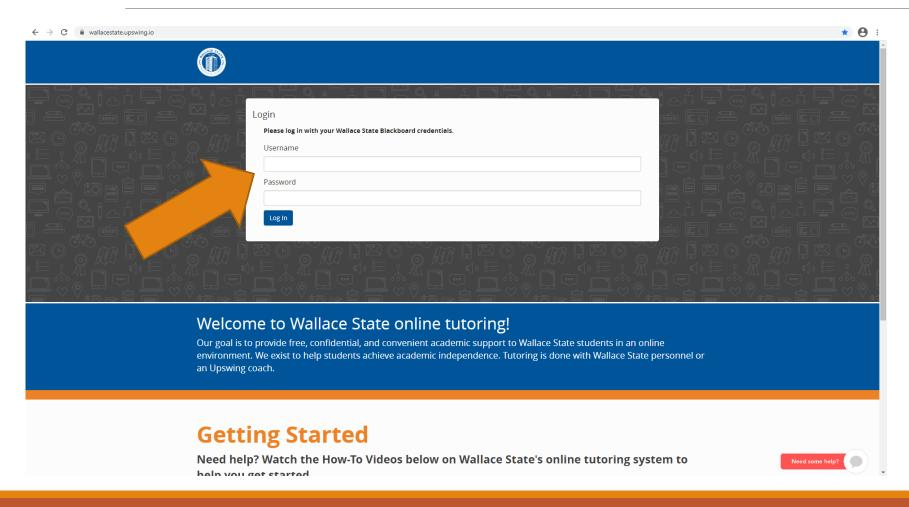
How to Access Upswing

Getting on Upswing



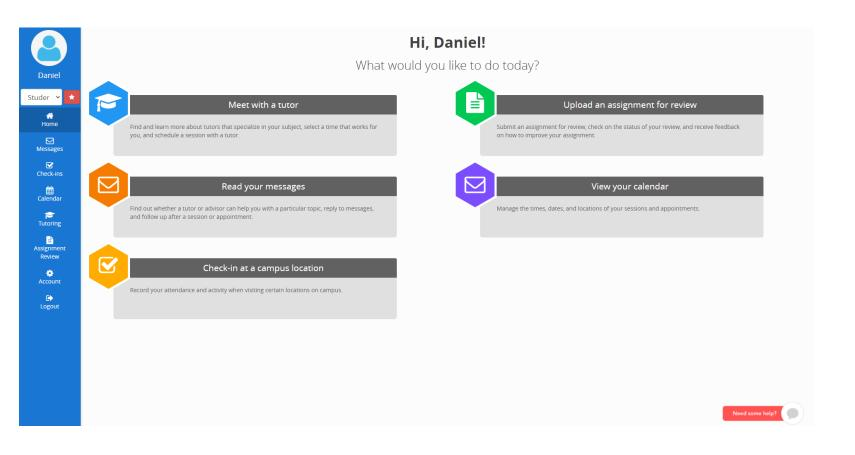
Do a web search for wallacestate.upswing.io

Getting on Upswing



Use your A# and Blackboard password to login

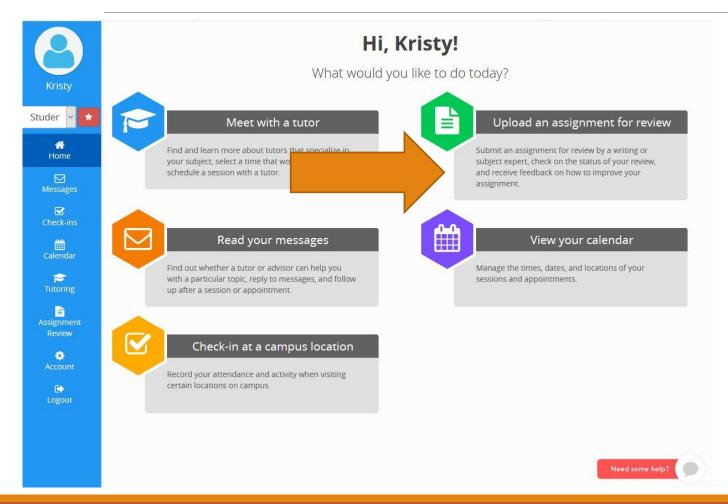
Getting on Upswing



Welcome to Upswing!

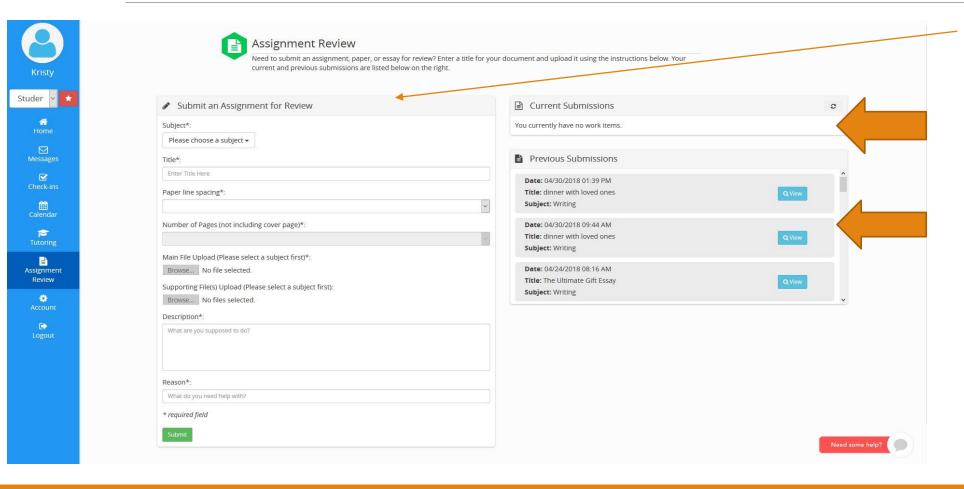
How to get a Paper Reviewed

How to get a Paper Reviewed



On the home page, click "Upload an assignment for review."

How to get a Paper Reviewed

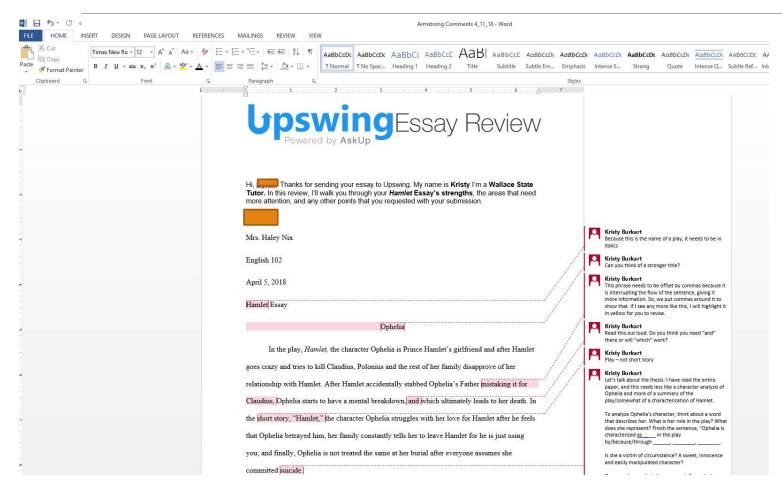


Fill in the appropriate information.

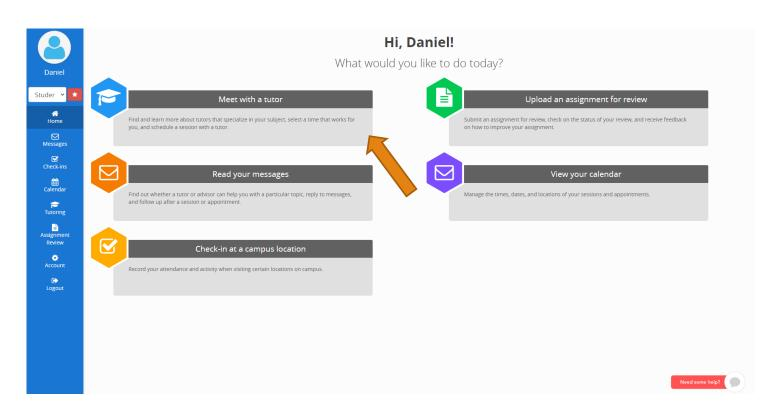
Once you hit submit, it will go in the "current work" folder.

In 72 hours or less, it will be reviewed and returned. The paper will appear in the "Previous Submissions" folder when it is finished.

How to get a Paper Reviewed

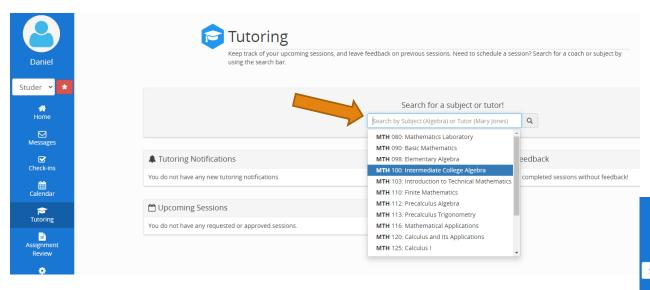


Once your paper is completed, download the attachment by clicking "activity" in submission information to see the tutor's comments.



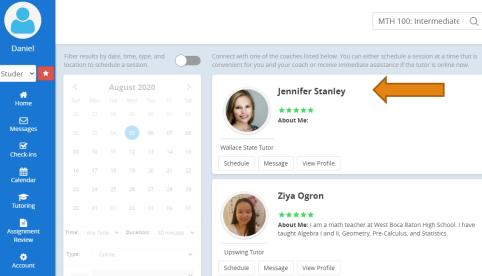
To schedule an appointment to chat with a tutor, click "Meet with a Tutor" on the homepage

Please try to schedule appointments an hour or two in advance! This ensures a much better chance of you getting time with a tutor.

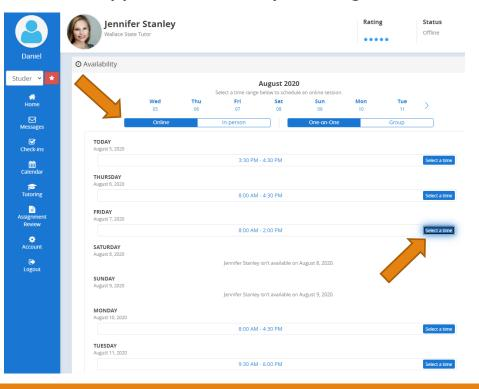


Then, select the Tutor that you would like to work with.

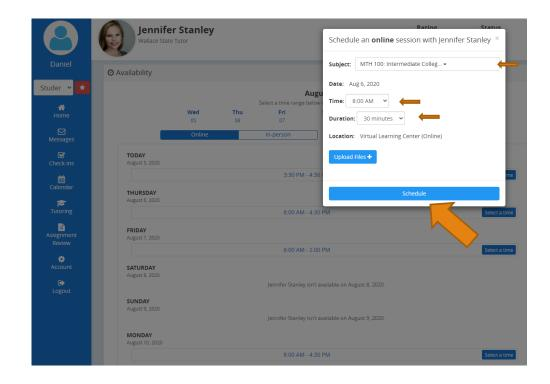
Search for the subject that you are needing help with by using the course abbreviation (e.g. ENG 101)

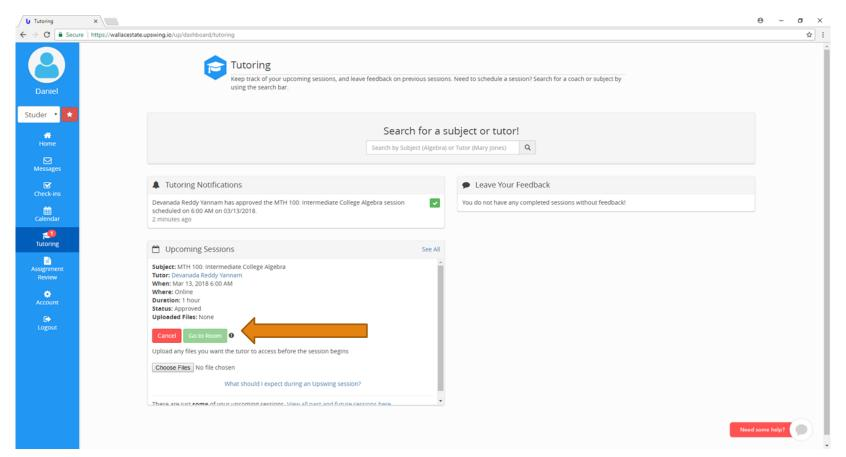


The current week will then pop up and online location will be selected by default. Choose the day you wish to make an appointment on by clicking "select a time."



Choose the subject, time, duration (30 minutes or hour), and upload the assignment sheet (if you have one).

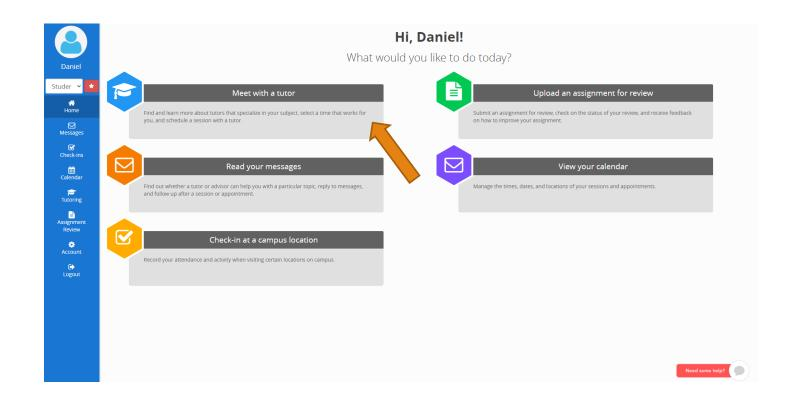




When it is time for your appointment, go back to the "meet with a tutor" section on the homepage.

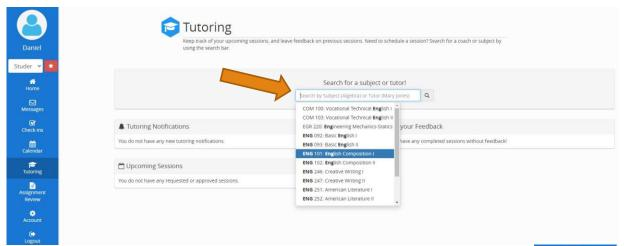
At the appointment time, a "Go to the Room" button will appear. Click on this to enter the appointment.

To cancel the appointment, click "cancel."



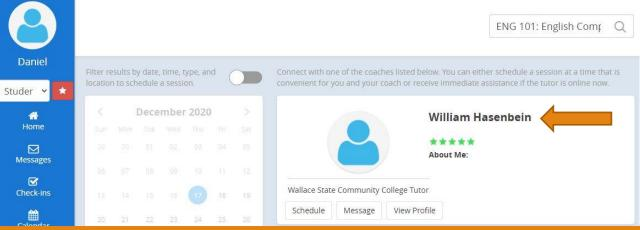
To schedule an in-person appointment with a Wallace State Tutor, click "Meet with a Tutor" on the homepage

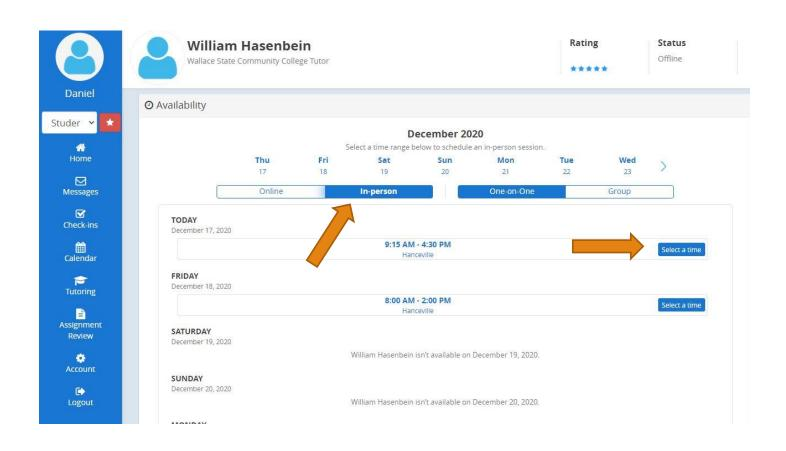
Please try to **schedule appointments an hour or two in advance!** This ensures a much better chance of you getting time with a tutor.



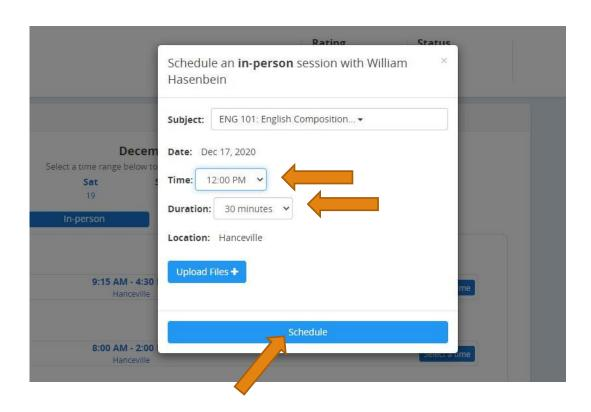
Search for the subject that you are needing help with by using the course abbreviation (e.g. ENG 101)

Then, select the Wallace State Tutor that you would like to work with.

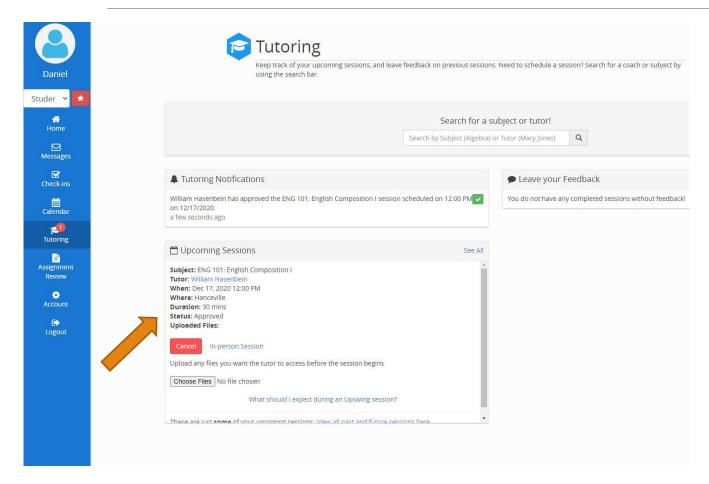




Next, select the In-person option and then choose the "Select a time" option on the day that you would like to meet



Finally, choose the exact time you would like the appointment to occur and the duration of the appointment. Then, select the "Schedule" option.



Your appointment will show up under the "Tutoring" tab. You can check whether the tutor has approved the appointment here.

Once your appointment has been approved, your next step will be to arrive at the tutorial lab about 5 minutes before your scheduled appointment time!

How to Make an Appointment

You can also give us a call at 256-352-7821 to schedule an appointment.

Got Questions?

Contact Daniel Young: daniel.young@wallacestate.edu

